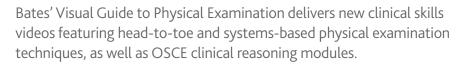




# Bates' Visual Guide to Physical Examination

# Head-to-Toe and Systems-Based Physical Assessment and Clinical Reasoning Skills Videos

- End-to-end physical assessment learning videos
- Interactive OSCE-style modules for clinical reasoning
- Ideal for patient encounter and board exam preparation
- Over 8 hours of videos with clear narration and captions
- Choose the complete set or by module type (Physical Examination or OSCEs)
- Available online and optimized for mobile devices




Based on *Bates' Guide to Physical Examination and History Taking*, this online guide maintains the evidence-based origins of the text and provides careful attention to clinical accuracy, and to the range of patient types profiled in the series.

In addition to practicing clinicians, this resource is ideal for any institution's assessment or clinical medicine courses within medical, nursing, physician assistant, physical or occupational therapy and pharmacy programs.

## Why Bates' Visual Guide to Physical Examination?

- Support teaching and learning objectives with hours of narrated and closed-captioned videos
- Prepare students for the patient encounter and board exams
- Allow students independent, frequent viewing and testing of their clinical reasoning skills
- Provide a resource for practitioners to review and refresh their understanding of examination techniques
- Create direct paths to videos from library catalog or course syllabus; download PDF transcripts for use in teaching guides





# Bates' Visual Guide to Physical Examination

#### Ovid Worldwide Headquarters

333 7th Avenue New York, NY 10001 (646) 674-6300 (800) 343-0064 Email: sales@ovid.com

Additional sales offices are located in the following cities and countries:

Alphen aan den Rijn, The Netherlands

Beijing, China

Berlin, Germany

Bologna, Italy

Dubai, UAE

Hong Kong

Ilsan, South Korea

Kuala Lumpur, Malaysia

London, UK

Madrid, Spain

Mumbai, India New Delhi. India

Norwood, MA, USA

Paris, France

Riyadh, Saudi Arabia

Sandy, UT, USA

Stockholm, Sweden

Sydney, Australia

Tokyo, Japan

Warsaw, Poland

#### **18-Volume Physical Examination Videos**

These physical assessment videos present a "patient-first" approach to the physical exam featuring a range of diverse patient profiles from adult to infant.

Additionally, each volume consists of multiple videos covering topics such as approach to patient, health history, anatomy review, examination, recording findings and more.

- 1. Head-to-Toe Assessment: Adult
- 2. Head-to-Toe Assessment: Infant
- 3. Head-to-Toe Assessment: Child
- 4. Head-to-Toe Assessment: Older Adult
- 5. General Survey and Vital Signs
- 6. Skin
- 7. Head, Eyes, and Ears
- 8. Nose, Mouth, and Neck
- 9. Thorax and Lungs
- 10. Cardiovascular System

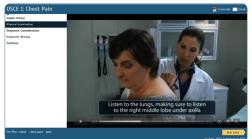
- 11. Peripheral Vascular System
- 12. Breasts and Axillae
- 13. Abdomen
- 14. Male Genitalia, Rectum, Anus, and Prostate
- 15. Female, Genitalia, Anus, and Rectum
- 16. Musculoskeletal System
- 17. Nervous System: Cranial Nerves and Motor System
- 18. Nervous System: Sensory System and Reflexes




### **OSCE Clinical Skills Videos**

These videos are designed to help prepare students for Objective Structured Clinical Examinations (OSCEs) by testing their clinical reasoning skills covering typical/common complaints, including: Chest Pain, Cough, Abdominal Pain, Knee Pain and Sore Throat.

Each video provides a clinical encounter observation -- giving students the opportunity to develop an assessment, or differential diagnosis, and provide an appropriate diagnostic workup.





www.ovid.com

To learn more about LWW Learning Resources, contact your Ovid Representative or sales@ovid.com.